






XVII COPA SÃO PAULO LIGHT DE KART 2024

JR MENOR

30 TREINO - JR MENOR

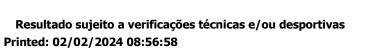
Kartodromo Ayrton Senna 1,200 km

02/02/2024 08:36



Practice (20:00 Time) started at 8:35:45											
Lap	Lap Tm	Diff	Time of Day	Lap	Lap Tm	Diff	Time of Day	Lap	Lap Tm	Diff	Time of D
				20	52.508	+0.627	8:55:57.472	4	53.469	+1.310	8:39:47.35
	LAS GUTH	.0.400	0.00.50.544	(57) GUII H	ERME BUSSAT	0		5 6	53.159 52.810	+1.000 +0.651	8:40:40.51 8:41:33.32
1 2	1:00.089 55.207	+8.428 +3.546	8:36:59.511 8:37:54.718	1	1:02.123	+10.203	8:37:42.751	7	52.750	+0.591	8:42:26.07
3	54.061	+2.400	8:38:48.779	2	55.914	+3.994	8:38:38.665	8	52.676	+0.517	8:43:18.75
4	53.392	+1.731	8:39:42.171	3	54.178	+2.258	8:39:32.843	9	52.538	+0.379	8:44:11.28
5	53.092	+1.431	8:40:35.263	4	53.405	+1.485	8:40:26.248	10	52.731	+0.572	8:45:04.02
6	1:23.525	+31.864	8:41:58.788	5	53.167	+1.247	8:41:19.415	11	4:26.509	+3:34.350	8:49:30.52
7	53.673	+2.012	8:42:52.461	6 7	52.972 52.786	+1.052 +0.866	8:42:12.387 8:43:05.173	12 13	54.489 52.964	+2.330 +0.805	8:50:25.01 8:51:17.98
8 9	52.277 52.325	+0.616 +0.664	8:43:44.738 8:44:37.063	8	52.767	+0.847	8:43:57.940	14	52.964 52.713	+0.554	8:52:10.69
10	52.117	+0.456	8:45:29.180	9	52.463	+0.543	8:44:50.403	15	52.293	+0.134	8:53:02.98
11	51.972	+0.311	8:46:21.152	10	52.243	+0.323	8:45:42.646	16	52.557	+0.398	8:53:55.54
12	3:25.284	+2:33.623	8:49:46.436	11	52.245	+0.325	8:46:34.891	17	52.387	+0.228	8:54:47.93
13	54.182	+2.521	8:50:40.618	12	52.821	+0.901	8:47:27.712	18	52.159		8:55:40.09
14	52.501	+0.840	8:51:33.119	13 14	3:54.502 54.880	+3:02.582 +2.960	8:51:22.214 8:52:17.094	(20) MANC	NEL CECCATTO		
15 16	52.289	+0.628 +0.270	8:52:25.408	15	52.810	+0.890	8:53:09.904	(20) MANC	1:03.268	+10.933	8:37:05.56
16 17	51.931 51.880	+0.270	8:53:17.339 8:54:09.219	16	52.470	+0.550	8:54:02.374	2	56.134	+3.799	8:38:01.69
18	51.768	+0.107	8:55:00.987	17	52.102	+0.182	8:54:54.476	3	54.096	+1.761	8:38:55.79
19	51.661		8:55:52.648	18	51.920		8:55:46.396	4	53.494	+1.159	8:39:49.28
20	51.733	+0.072	8:56:44.381	19	52.385	+0.465	8:56:38.781	5	53.120	+0.785	8:40:42.40
				(T) 10 ã 0 D	0 501.45	***		6	53.103	+0.768	8:41:35.51
(8) RAPHA	AEL GEBARA	.0.510		(7) JOAO P	AULO BONADII 59.607	+7.629	8:38:22.100	7	4:45.714	+3:53.379	8:46:21.22
1	1:00.247 1:10.927	+8.516 +19.196	8:37:13.924	2	54.247	+2.269	8:39:16.347	8 9	1:03.347 55.909	+11.012 +3.574	8:47:24.57 8:48:20.48
2	53.543	+1.812	8:38:24.851 8:39:18.394	3	53.032	+1.054	8:40:09.379	10	1:24.561	+32.226	8:49:45.04
4	52.653	+0.922	8:40:11.047	4	52.732	+0.754	8:41:02.111	11	54.889	+2.554	8:50:39.93
5	52.168	+0.437	8:41:03.215	5	52.451	+0.473	8:41:54.562	12	53.695	+1.360	8:51:33.62
6	51.933	+0.202	8:41:55.148	6	52.126	+0.148	8:42:46.688	13	52.959	+0.624	8:52:26.58
7	52.037	+0.306	8:42:47.185	7	52.063	+0.085	8:43:38.751	14	52.924	+0.589	8:53:19.51
8	51.936	+0.205	8:43:39.121	8 9	52.010 3:51.619	+0.032 +2:59.641	8:44:30.761 8:48:22.380	15	52.674	+0.339	8:54:12.18
9 10	52.410 51.915	+0.679 +0.184	8:44:31.531 8:45:23.446	10	54.233	+2.255	8:49:16.613	16 17	52.467 52.335	+0.132	8:55:04.65 8:55:56.98
11	2:29.198	+1:37.467	8:47:52.644	11	52.789	+0.811	8:50:09.402		02.000		0.00.00.00
12	53.159	+1.428	8:48:45.803	12	52.522	+0.544	8:51:01.924	(13) ANTO	NIO CLARO		
13	52.173	+0.442	8:49:37.976	13	52.277	+0.299	8:51:54.201	1	1:02.973	+10.558	8:37:08.58
14	52.011	+0.280	8:50:29.987	14	52.147	+0.169	8:52:46.348	2	56.203	+3.788	8:38:04.78
15	51.819	+0.088	8:51:21.806	15 16	52.049	+0.071 +0.037	8:53:38.397 8:54:30.412	3	54.362	+1.947	8:38:59.14
16	51.749	+0.018	8:52:13.555	17	52.015 52.018	+0.037	8:55:22.430	4 5	53.730 53.269	+1.315 +0.854	8:39:52.87 8:40:46.14
17 18	51.731 51.772	+0.041	8:53:05.286 8:53:57.058	18	51.978	. 0.040	8:56:14.408	6	52.989	+0.574	8:41:39.13
19	51.786	+0.055	8:54:48.844	_				7	53.013	+0.598	8:42:32.14
20	51.919	+0.188	8:55:40.763	(23) IGOR I	MAIA			8	52.928	+0.513	8:43:25.07
21	52.650	+0.919	8:56:33.413	1	1:00.709	+8.591	8:37:13.470	9	52.495	+0.080	8:44:17.57
				2	55.841	+3.723	8:38:09.311	10	52.709	+0.294	8:45:10.27
<u>· </u>	EL BUSSATO	.0.450	0.07.00.704	3 4	54.198 53.298	+2.080 +1.180	8:39:03.509 8:39:56.807	11	52.415	+4.16 971	8:46:02.69
1 2	1:01.034 55.373	+9.153 +3.492	8:37:39.734 8:38:35.107	5	53.236	+0.918	8:40:49.843	12 13	5:09.286 55.227	+4:16.871 +2.812	8:51:11.98 8:52:07.20
3	53.356	+3.492	8:39:28.463	6	52.901	+0.783	8:41:42.744	14	53.317	+0.902	8:53:00.52
4	53.017	+1.136	8:40:21.480	7	52.498	+0.380	8:42:35.242	15	1:21.247	+28.832	8:54:21.77
5	52.609	+0.728	8:41:14.089	8	52.651	+0.533	8:43:27.893	16	53.629	+1.214	8:55:15.40
6	52.616	+0.735	8:42:06.705	9	4:00.370	+3:08.252	8:47:28.263	17	53.152	+0.737	8:56:08.55
7	52.336	+0.455	8:42:59.041	10	54.475	+2.357	8:48:22.738	(440) 1447	-110 \/ 10 // 150		
8	52.209	+0.328	8:43:51.250	11 12	54.111 52.885	+1.993 +0.767	8:49:16.849 8:50:09.734	(118) MATE	1:01.731	+9.061	8:37:21.16
9 10	52.090 52.165	+0.209 +0.284	8:44:43.340 8:45:35.505	13	52.475	+0.357	8:51:02.209	2	55.508	+2.838	8:38:16.67
11	52.105	+0.248	8:46:27.634	14	52.311	+0.193	8:51:54.520	3	54.164	+1.494	8:39:10.83
12	53.370	+1.489	8:47:21.004	15	52.350	+0.232	8:52:46.870	4	53.659	+0.989	8:40:04.49
13	2:29.248	+1:37.367	8:49:50.252	16	52.118		8:53:38.988	5	53.402	+0.732	8:40:57.89
14	53.593	+1.712	8:50:43.845	17	1:17.737	+25.619	8:54:56.725	6	53.277	+0.607	8:41:51.17
15	52.503	+0.622	8:51:36.348	(E00) DEDE	O DEDONIO			7	53.551	+0.881	8:42:44.72
16	52.064	+0.183	8:52:28.412	(588) PEDF	1:02.306	+10.147	8:37:04.823	8 9	53.330	+0.660	8:43:38.05 8:44:31.45
17 18	51.881 52.426	+0.545	8:53:20.293 8:54:12.719	2	55.242	+3.083	8:38:00.065	10	53.404 52.998	+0.734 +0.328	8:44:31.45 8:45:24.45
19	52.426 52.245	+0.364	8:55:04.964	3	53.822	+1.663	8:38:53.887	11	53.044	+0.374	8:46:17.50
		2.50.	2.23.0				'				

Comissários Orbits Cronometragem **Diretor de Prova**



www.cronoelo.com.br









XVII COPA SÃO PAULO LIGHT DE KART 2024

JR MENOR

Kartodromo Ayrton Senna 1,200 km

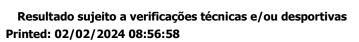
3o TREINO - JR MENOR 02/02/2024 08:36

Practice (20:00 Time) started at 8:35:45

Lap	Lap Tm	Diff	Time of Day
12	2:18.439	+1:25.769	8:48:35.940
13	54.258	+1.588	8:49:30.198
14	54.381	+1.711	8:50:24.579
15	53.296	+0.626	8:51:17.875
16	53.476	+0.806	8:52:11.351
17	53.185	+0.515	8:53:04.536
18	53.160	+0.490	8:53:57.696
19	52.870	+0.200	8:54:50.566
20	52.726	+0.056	8:55:43.292
21	52.670		8:56:35.962
-			
(408) FRA	ANCISCO ROCHA		
1	1:02.278	+9.375	8:37:16.202
2	56.079	+3.176	8:38:12.281
3	54.728	+1.825	8:39:07.009
4	54.557	+1.654	8:40:01.566
5	53.755	+0.852	8:40:55.321
6	53.747	+0.844	8:41:49.068
7	53.395	+0.492	8:42:42.463
8	53.663	+0.760	8:43:36.126
9	3:55.823	+3:02.920	8:47:31.949
10	1:02.114	+9.211	8:48:34.063
11	55.841	+2.938	8:49:29.904
12	55.911	+3.008	8:50:25.815
13	53.532	+0.629	8:51:19.347
14	53.519	+0.616	8:52:12.866
15	53.253	+0.350	8:53:06.119
16	53.209	+0.306	8:53:59.328
17	52.903		8:54:52.231
18	53.259	+0.356	8:55:45.490
19	54.035	+1.132	8:56:39.525

Lap	Lap Tm	Diff	Time of Day	Lap	Lap Tm	Diff	Time of D

Cronometragem Diretor de Prova Comissários Orbits



www.cronoelo.com.br



