





XVII Copa São Paulo Light 2024 -4a Etapa

1a PROVA - CADETE

CADETE

Kartodromo Ayrton Senna 1,200 km

04/05/2024 07:50



Race (13 Laps) started at 7:54:23

Lap	Lap Tm	Diff	Time of Day
(33) LUCAS		4.070	7.55.47.050
1	54.017	-4.979	7:55:17.359
2	1:02.159	+3.163	7:56:19.518
3 4	1:01.086	+2.090	7:57:20.604
5	1:00.386 59.896	+1.390 +0.900	7:58:20.990 7:59:20.886
6	59.898	+0.900	8:00:20.784
7	59.537	+0.541	8:01:20.321
8	59.505	+0.509	8:02:19.826
9	59.100	+0.104	8:03:18.926
10	58.996	10.104	8:04:17.922
11	58.996		8:05:16.918
12	59.110	+0.114	8:06:16.028
13	1:01.161	+2.165	8:07:17.189
13	1.01.101	12.103	0.07.17.109
(114) MURIL	O SALTON PRA	4.758	7:55:17.273
2	54.093 1:02.166	-4.756 +3.315	7:56:17.273
3	1:02.166	+3.315	7:57:20.491
4	1:00.434	+1.583	7:58:20.925
5	1:01.318	+2.467	7:59:22.243
6	1:00.397	+1.546	8:00:22.640
7	59.505	+0.654	8:01:22.145
8	59.356	+0.505	8:02:21.501
9	59.133	+0.282	8:03:20.634
10	58.966	+0.115	8:04:19.600
11	58.851		8:05:18.451
12	59.351	+0.500	8:06:17.802
13	59.572	+0.721	8:07:17.374
(5) ALVARO			
1	55.525	-3.410	7:55:19.232
2	1:01.639	+2.704	7:56:20.871
3	1:00.738	+1.803	7:57:21.609
4	1:00.064	+1.129	7:58:21.673
5	1:00.083	+1.148	7:59:21.756
6	1:00.744	+1.809	8:00:22.500
7	59.509	+0.574	8:01:22.009
8	59.208	+0.273	8:02:21.217
9	59.114	+0.179	8:03:20.331
10	59.060	+0.125	8:04:19.391
11	59.112	+0.177	8:05:18.503
12	58.935	. 4 000	8:06:17.438
13	59.955	+1.020	8:07:17.393
(3) MATIAS I	DOMINGUEZ		
1	54.714	-4.258	7:55:17.954
2	1:01.927	+2.955	7:56:19.881
3	1:01.051	+2.079	7:57:20.932
4	1:00.125	+1.153	7:58:21.057
5	59.906	+0.934	7:59:20.963
6	59.901	+0.929	8:00:20.864
7	59.526	+0.554	8:01:20.390
8	59.510	+0.538	8:02:19.900
9	59.099	+0.127	8:03:18.999
10	58.996	+0.024	8:04:17.995
11	58.972		8:05:16.967
12	58.984	+0.012	8:06:15.951
13	1:01.561	+2.589	8:07:17.512
(23) VINICIU	IS GABRIEL		
1	55.473	-3.487	7:55:19.436
2	1:01.673	+2.713	7:56:21.109
3	1:00.724	+1.764	7:57:21.833
4	1:01.258	+2.298	7:58:23.091
			ı

Lap	Lap Tm	Diff	Time of Day
5	59.788	+0.828	7:59:22.879
6	1:00.232	+1.272	8:00:23.111
7	59.324	+0.364	8:01:22.435
8	1:00.309	+1.349	8:02:22.744
9	59.271	+0.311	8:03:22.015
10 II	58.960 59.021	+0.061	8:04:20.975 8:05:19.996
12	59.179	+0.061 +0.219	8:06:19.175
13	1:00.946	+1.986	8:07:20.121
(4) JOÃO F	PEDRO BATISTA	-4.519	7.55.40.560
2	54.697 1:01.994	-4.519 +2.778	7:55:18.568 7:56:20.562
3	1:01.116	+1.900	7:57:21.678
4	1:00.619	+1.403	7:58:22.297
5	1:02.467	+3.251	7:59:24.764
6	1:00.378	+1.162	8:00:25.142
7	59.324	+0.108	8:01:24.466
8	59.581	+0.365	8:02:24.047
9	1:00.080	+0.864	8:03:24.127
10	59.494	+0.278	8:04:23.621
11	59.216		8:05:22.837
12	59.403	+0.187	8:06:22.240
13	59.541	+0.325	8:07:21.781
. ,	IEL SOUZA		
1	54.721	-4.062	7:55:18.499
2	1:01.625	+2.842	7:56:20.124
3 4	1:01.103	+2.320	7:57:21.227
5	1:00.335 1:00.098	+1.552 +1.315	7:58:21.562 7:59:21.660
6	1:00.675	+1.892	8:00:22.335
7	59.510	+0.727	8:01:21.845
8	59.263	+0.480	8:02:21.108
9	59.141	+0.358	8:03:20.249
10	59.050	+0.267	8:04:19.299
11	58.783		8:05:18.082
12	58.822	+0.039	8:06:16.904
13	1:00.362	+1.579	8:07:17.266
(55) MIGUI	EL TURRA		
1	54.437	-4.497	7:55:17.853
2	1:01.881	+2.947	7:56:19.734
3	1:01.119	+2.185	7:57:20.853
4	1:00.460	+1.526	7:58:21.313
5 6	1:00.173 59.664	+1.239 +0.730	7:59:21.486 8:00:21.150
7	59.607	+0.673	8:01:20.757
8	59.356	+0.422	8:02:20.113
9	59.078	+0.144	8:03:19.191
10	59.072	+0.138	8:04:18.263
11	58.993	+0.059	8:05:17.256
12	58.934		8:06:16.190
13	1:01.083	+2.149	8:07:17.273
(16) THEO	MORGADO		
1	55.054	-3.878	7:55:19.102
2	1:01.846	+2.914	7:56:20.948
3	1:00.804	+1.872	7:57:21.752
4	1:00.160	+1.228	7:58:21.912
5	1:00.664	+1.732	7:59:22.576
6	1:00.388	+1.456	8:00:22.964
7	59.340	+0.408	8:01:22.304
8	59.484	+0.552	8:02:21.788
9 10	59.084 58.932	+0.152	8:03:20.872 8:04:19.804
10	00.332		0.04.10.004

			▞▊
Lap	Lap Tm	Diff	Time of D
11	59.017	+0.085	8:05:18.82
12	59.156	+0.224	8:06:17.97
13	59.599	+0.667	8:07:17.57
(17) THIAG			
1	56.549	-2.749	7:55:20.76
2	1:01.011 1:00.597	+1.713 +1.299	7:56:21.77 7:57:22.37
4	1:00.800	+1.502	7:58:23.17
5	1:00.853	+1.555	7:59:24.02
6 7	59.558 59.298	+0.260	8:00:23.58 8:01:22.88
8	1:00.996	+1.698	8:02:23.88
9	1:00.441	+1.143	8:03:24.32
10	59.848	+0.550	8:04:24.16
11	59.442	+0.144	8:05:23.61
12 13	59.333 59.876	+0.035 +0.578	8:06:22.94 8:07:22.82
(2) BENNY 1	58.462	-0.471	7:55:22.72
2	1:02.142	+3.209	7:56:24.86
3	1:00.861	+1.928	7:57:25.72
4	1:01.175	+2.242	7:58:26.90
5 6	1:01.321 59.835	+2.388	7:59:28.22 8:00:28.05
7	59.635 59.471	+0.902 +0.538	8:01:27.52
8	59.707	+0.774	8:02:27.23
9	59.753	+0.820	8:03:26.98
10	58.933		8:04:25.92
11 12	58.933	+0.003	8:05:24.85 8:06:23.78
13	58.936 59.493	+0.560	8:07:23.28
(00) (44) (44)			
(60) KAUAI	55.630	-2.910	7:55:20.12
2	1:01.177	+2.637	7:56:21.30
3	1:00.912	+2.372	7:57:22.21
4	1:00.641	+2.101	7:58:22.85
5	1:01.739	+3.199	7:59:24.59 8:00:24.85
6 7	1:00.257 59.329	+1.717 +0.789	8:01:24.65
8	59.423	+0.883	8:02:23.60
9	58.897	+0.357	8:03:22.50
10	58.540		8:04:21.04
11 12	59.086 59.151	+0.546 +0.611	8:05:20.12 8:06:19.27
13	1:00.986	+2.446	8:07:20.26
(8) DAVI HO	NORIO		
1	57.523	-1.831	7:55:22.80
2	1:02.492	+3.138	7:56:25.29
3	1:01.648	+2.294	7:57:26.94
4 5	1:00.721	+1.367	7:58:27.66 7:59:28.36
6	1:00.695 1:00.979	+1.341 +1.625	8:00:29.34
7	59.862	+0.508	8:01:29.20
8	59.730	+0.376	8:02:28.93
9	59.822	+0.468	8:03:28.75
10	59.354	+1 027	8:04:28.11
11 12	1:00.381 59.587	+1.027 +0.233	8:05:28.49 8:06:28.07
13	59.812	+0.458	8:07:27.89
(07) DAEAE	L CHIMADÃES		
(27) RAFAE 1	L GUIMARÃES 56.385	-2.866	7:55:19.94
•			.52510

Cronometragem Diretor de Prova Comissários Orbits









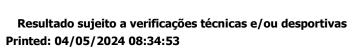


XVII Copa São Paulo Light 2024 -4a Etapa



Race	(13 Laps)	started at	: 7:54:23							20	
Lap	Lap Tm	Diff	Time of Day	Lap	Lap Tm	Diff	Time of Day	Lap	Lap Tm	Diff	Time of D
			_	8	59.981	+0.419	8:02:32.817	-~p	-up		
2	1:01.293 1:00.857	+2.042 +1.606	7:56:21.238 7:57:22.095	9	59.759	+0.197	8:03:32.576	(12)	A MENOSSI		
4	1:00.403	+1.152	7:58:22.498	10	59.643	+0.081	8:04:32.219	1	58.022	-1.656	7:55:23.64
5	1:00.186	+0.935	7:59:22.684	11	59.562		8:05:31.781	2	1:03.250	+3.572	7:56:26.89
6	1:00.736	+1.485	8:00:23.420	12	59.934	+0.372	8:06:31.715	3	1:02.048	+2.370	7:57:28.94
7	59.251		8:01:22.671	13	1:00.170	+0.608	8:07:31.885	4	1:01.325	+1.647	7:58:30.26
8	1:01.106	+1.855	8:02:23.777					5	1:01.004	+1.326	7:59:31.27
9	1:00.420	+1.169	8:03:24.197	(51) GABR	IEL SAGRILLO			6	1:01.088	+1.410	8:00:32.36
10	59.892	+0.641	8:04:24.089	1	58.100	-1.399	7:55:23.524	7	1:00.434	+0.756	8:01:32.79
11	59.439	+0.188	8:05:23.528	2	1:01.896	+2.397	7:56:25.420	8	1:00.599	+0.921	8:02:33.39
12	59.325	+0.074	8:06:22.853	3	1:02.487	+2.988	7:57:27.907	9	59.995	+0.317	8:03:33.38
13	1:00.149	+0.898	8:07:23.002	4	1:00.192	+0.693	7:58:28.099	10	1:00.273	+0.595	8:04:33.66
				5	1:00.397	+0.898	7:59:28.496	11	59.738	+0.060	8:05:33.40
(59) JOSE	HENRIQUE			6	1:00.413	+0.914	8:00:28.909	12	59.678		8:06:33.07
1	57.025	-2.129	7:55:24.405	7	59.778	+0.279	8:01:28.687	13	59.865	+0.187	8:07:32.94
2	1:03.026	+3.872	7:56:27.431	8	59.499	. 0.004	8:02:28.186				
3	1:02.070	+2.916	7:57:29.501	9	59.703	+0.204	8:03:27.889	(166) JOA			
4	1:00.932	+1.778	7:58:30.433	10	59.815	+0.316	8:04:27.704	1	55.942	-3.989	7:55:22.15
5	1:01.030	+1.876	7:59:31.463	11	1:00.416	+0.917	8:05:28.120	2	1:02.829	+2.898	7:56:24.98
6	1:00.455	+1.301	8:00:31.918	12	59.552	+0.053	8:06:27.672	3	1:05.059	+5.128	7:57:30.04
7	1:00.051	+0.897	8:01:31.969	13	59.561	+0.062	8:07:27.233	4	1:01.819	+1.888	7:58:31.86
8	59.965	+0.811	8:02:31.934	(20) 1 5 0 5	ADDEDA			5	1:01.167	+1.236	7:59:33.02
9	59.498	+0.344	8:03:31.432	(28) LEO P		-2.553	7:55:21.590	6	1:00.865	+0.934	8:00:33.89
10	59.314	+0.160	8:04:30.746	2	56.878 1:02.349	-2.555 +2.918	7:56:23.939	7	1:00.288	+0.357	8:01:34.18
11	59.154		8:05:29.900	3	1:01.312	+1.881	7:57:25.251	8 9	1:01.589	+1.658	8:02:35.77 8:03:37.50
12	59.303	+0.149	8:06:29.203	4	1:01.488	+2.057	7:58:26.739		1:01.734	+1.803	
13	59.320	+0.166	8:07:28.523	5	1:01.255	+1.824	7:59:27.994	10 11	1:00.670	+0.739 +0.232	8:04:38.17 8:05:38.33
(57) 1040	LUM ANDDADE			6	1:00.572	+1.141	8:00:28.566	12	1:00.163 1:00.081	+0.232	8:06:38.41
	UIM ANDRADE	0.450	7.55.00.400	7	1:00.225	+0.794	8:01:28.791	13	59.931	+0.150	8:07:38.34
1	57.038	-2.159 +2.783	7:55:22.496	8	59.623	+0.192	8:02:28.414	13	33.331		0.07.30.3
2	1:01.980 1:01.013	+1.816	7:56:24.476 7:57:25.489	9	59.519	+0.088	8:03:27.933	(77) I I I C A	S SACAMOTO		
4	1:01.353	+2.156	7:58:26.842	10	59.690	+0.259	8:04:27.623	1	1:00.418	+0.437	7:55:27.24
5	1:00.439	+1.242	7:59:27.281	11	1:00.745	+1.314	8:05:28.368	2	1:02.930	+2.949	7:56:30.17
6	59.978	+0.781	8:00:27.259	12	59.451	+0.020	8:06:27.819	3	1:01.686	+1.705	7:57:31.85
7	59.723	+0.526	8:01:26.982	13	59.431		8:07:27.250	4	1:01.210	+1.229	7:58:33.06
8	59.401	+0.204	8:02:26.383	_				5	1:01.143	+1.162	7:59:34.21
9	59.650	+0.453	8:03:26.033	(21) PEDR	O SANTA ROSA			6	1:00.630	+0.649	8:00:34.84
10	59.278	+0.081	8:04:25.311	1	1:05.477	+6.836	7:55:29.016	7	1:00.001	+0.020	8:01:34.84
11	59.766	+0.569	8:05:25.077	2	1:01.465	+2.824	7:56:30.481	8	1:00.857	+0.876	8:02:35.69
12	59.336	+0.139	8:06:24.413	3	1:00.492	+1.851	7:57:30.973	9	1:02.206	+2.225	8:03:37.90
13	59.197		8:07:23.610	4	1:00.444	+1.803	7:58:31.417	10	1:01.091	+1.110	8:04:38.99
_				5	1:00.197	+1.556	7:59:31.614	11	1:00.046	+0.065	8:05:39.04
(31) JOÃO	VICTOR			6	1:00.785	+2.144	8:00:32.399	12	1:00.055	+0.074	8:06:39.09
1	56.719	-2.564	7:55:21.491	7	59.710	+1.069	8:01:32.109	13	59.981		8:07:39.07
2	1:01.819	+2.536	7:56:23.310	8	59.583	+0.942	8:02:31.692				
3	1:01.481	+2.198	7:57:24.791	9	59.470	+0.829	8:03:31.162	(444) GAE	L RAMPAZZO		
4	1:00.338	+1.055	7:58:25.129	10	59.307	+0.666	8:04:30.469	1	58.978	-1.102	7:55:24.12
5	1:00.459	+1.176	7:59:25.588	11	59.033	+0.392	8:05:29.502	2	1:03.140	+3.060	7:56:27.26
6	1:00.353	+1.070	8:00:25.941	12	58.641		8:06:28.143	3	1:02.189	+2.109	7:57:29.45
7	59.832	+0.549	8:01:25.773	13	59.203	+0.562	8:07:27.346	4	1:01.829	+1.749	7:58:31.28
8	1:00.223	+0.940	8:02:25.996					5	1:01.235	+1.155	7:59:32.51
9	1:07.190	+7.907	8:03:33.186	<u> </u>	CISCO MATTOS			6	1:01.025	+0.945	8:00:33.54
10	1:00.121	+0.838	8:04:33.307	1	58.162	-1.473	7:55:24.222	7	1:00.158	+0.078	8:01:33.70
11 _	59.527	+0.244	8:05:32.834	2	1:03.119	+3.484	7:56:27.341	8	1:02.367	+2.287	8:02:36.06
12	59.283		8:06:32.117	3	1:02.459	+2.824	7:57:29.800	9	1:01.310	+1.230	8:03:37.37
13	59.706	+0.423	8:07:31.823	4	1:01.557	+1.922	7:58:31.357	10	1:01.260	+1.180	8:04:38.63
				5	1:01.405	+1.770	7:59:32.762	11	1:00.080		8:05:38.71
(7) LUIS H				6	1:00.966	+1.331	8:00:33.728	12	1:00.491	+0.411	8:06:39.21
1	58.646	-0.916	7:55:23.175	7	1:00.047	+0.412	8:01:33.775	13	1:00.281	+0.201	8:07:39.49
2	1:03.111	+3.549	7:56:26.286	8	1:00.575	+0.940	8:02:34.350				
3	1:02.711	+3.149	7:57:28.997	9	59.864	+0.229	8:03:34.214	(34) ENZO			
4	1:01.366	+1.804	7:58:30.363	10	59.743	+0.108	8:04:33.957	1	57.596	-3.153	7:55:24.86
5	1:01.168	+1.606	7:59:31.531	11	59.635	+0.003	8:05:33.592	2	1:03.806	+3.057	7:56:28.66
6	1:01.024	+1.462	8:00:32.555	12	59.638	+0.003	8:06:33.230	3	1:02.295	+1.546	7:57:30.96
7	1:00.281	+0.719	8:01:32.836	13	1:00.086	+0.451	8:07:33.316	4	1:02.020	+1.271	7:58:32.98
				-							

Comissários Orbits Cronometragem **Diretor de Prova**



www.cronoelo.com.br









XVII Copa São Paulo Light 2024 -4a Etapa

CADETE Kartodromo Ayrton Senna 1,200 km

Lap


Lap Tm

04/05/2024 07:50

Lap

Lap Tm

Time of Day



Diff


Race (13 Laps) started at 7:54:23

1a PROVA - CADETE

Lap	Lap Tm	Diff	Time of Day	
5	1:02.018	+1.269	7:59:35.002	
6	1:02.119	+1.370	8:00:37.121	
7	1:01.539	+0.790	8:01:38.660	
8	1:01.504	+0.755	8:02:40.164	
9	1:01.739	+0.990	8:03:41.903	
10	1:01.361	+0.612	8:04:43.264	
11	1:00.749		8:05:44.013	
12	1:00.961	+0.212	8:06:44.974	
13	1:00.791	+0.042	8:07:45.765	
` '	IEL POTINATT			
1	1:03.133	+2.670	7:55:29.879	
2	1:04.625	+4.162	7:56:34.504	
3	1:02.227	+1.764	7:57:36.731	
4	1:01.922	+1.459	7:58:38.653	
5	1:01.978	+1.515	7:59:40.631	
6	1:02.846	+2.383	8:00:43.477	
7	1:01.232	+0.769	8:01:44.709	
8	1:01.365	+0.902	8:02:46.074	
9	1:01.228	+0.765	8:03:47.302	
10	1:01.162	+0.699	8:04:48.464	
11	1:01.090	+0.627	8:05:49.554	
12	1:00.960	+0.497	8:06:50.514	
13	1:00.463		8:07:50.977	
(52) NICOLA	AS GOMES			
1	1:36.461	+35.944	7:56:03.025	
2	1:04.942	+4.425	7:57:07.967	
3	1:02.589	+2.072	7:58:10.556	
4	1:07.544	+7.027	7:59:18.100	
5	1:25.933	+25.416	8:00:44.033	
6	1:01.904	+1.387	8:01:45.937	
7	1:01.081	+0.564	8:02:47.018	
8	1:01.017	+0.500	8:03:48.035	
9	1:00.984	+0.467	8:04:49.019	
10	1:00.802	+0.285	8:05:49.821	
11	1:01.227	+0.710	8:06:51.048	
12	1:00.517		8:07:51.565	
(29) LUCAS	AMBROSIO			
1	57.011	3:59:57.764	7:55:21.984	

18	+1.269	7:59:35.
119	+1.370	8:00:37.121
539	+0.790	8:01:38.660
504	+0.755	8:02:40.164
739	+0.990	8:03:41.903
361	+0.612	8:04:43.264
749		8:05:44.013
961	+0.212	8:06:44.974
791	+0.042	8:07:45.765
INAT	ΓI SCARPATI	
133	+2.670	7:55:29.879
625	+4.162	7:56:34.504
227	+1.764	7:57:36.731
922	+1.459	7:58:38.653
978	+1.515	7:59:40.631
846	+2.383	8:00:43.477
232	+0.769	8:01:44.709
365	+0.902	8:02:46.074
228	+0.765	8:03:47.302
162	+0.699	8:04:48.464
090	+0.627	8:05:49.554
960	+0.497	8:06:50.514
463		8:07:50.977
ES		
461	+35.944	7:56:03.025
942	+4.425	7:57:07.967
589	+2.072	7:58:10.556
544	+7.027	7:59:18.100
933	+25.416	8:00:44.033
904	+1.387	8:01:45.937
081	+0.564	8:02:47.018
017	+0.500	8:03:48.035
984	+0.467	8:04:49.019
802	+0.285	8:05:49.821
227	+0.710	8:06:51.048
517		8:07:51.565
SIO		
011	3:59:57.764	7:55:21.984

Orbits Cronometragem **Diretor de Prova** Comissários



www.cronoelo.com.br

