





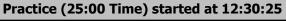
## XVI COPA SÃO PAULO LIGHT DE KART 2024

**SPRINTER** 

Kartodromo Ayrton Senna 1,200 km

**20 TREINO - SPRINTER** 

01/02/2024 12:28



Practice	(25:00	Time) st	arted at 12:30
Lap	Lap Tm	Diff	Time of Day
(68) DUDES CA	ASTRONEVES	3	
1	56.485	+6.182	12:31:37.290
2	52.222	+1.919	12:32:29.512
3	51.956	+1.653	12:33:21.468
4	51.188	+0.885	12:34:12.656
5	51.163	+0.860	12:35:03.819
6	51.122	+0.819	12:35:54.941
7	51.492	+1.189	12:36:46.433
8	51.095	+0.792	12:37:37.528
9	51.103	+0.800	12:38:28.631
10	51.029	+0.726	12:39:19.660
	4:32.782	+3:42.479	12:43:52.442
12	55.162	+4.859	12:44:47.604
13	50.951	+0.648	12:45:38.555
14	50.993	+0.690	12:46:29.548
15	50.414	+0.111	12:47:19.962
16	50.303		12:48:10.265
17	51.176	+0.873	12:49:01.441
18	51.022	+0.719	12:49:52.463
19	50.719	+0.416	12:50:43.182
(33) VITOR TIE	RI		
1	55.253	+4.801	12:32:50.127
2	51.322	+0.870	12:33:41.449
3	51.196	+0.744	12:34:32.645
4	51.332	+0.880	12:35:23.977
5	51.007	+0.555	12:36:14.984
6	50.684	+0.232	12:37:05.668
7	50.910	+0.458	12:37:56.578
8	4:12.779	+3:22.327	12:42:09.357
9	51.961	+1.509	12:43:01.318
10	50.625	+0.173	12:43:51.943
11	50.607	+0.155	12:44:42.550
12	50.810	+0.358	12:45:33.360
13	50.452		12:46:23.812
14	50.732	+0.280	12:47:14.544
15	50.854	+0.402	12:48:05.398
16	50.485	+0.033	12:48:55.883
	1:35.857	+45.405	12:50:31.740
18	50.790	+0.338	12:51:22.530
19	50.591	+0.139	12:52:13.121
20	50.570	+0.118	12:53:03.691
(22) MAXIMO T	OVIGGINO		
1	55.631	+4.951	12:32:09.353
2	52.334	+1.654	12:33:01.687
3	51.823	+1.143	12:33:53.510
4	51.401	+0.721	12:34:44.911
5	51.475	+0.795	12:35:36.386
6	51.121	+0.441	12:36:27.507
7	56.241	+5.561	12:37:23.748
8	4:58.522	+4:07.842	12:42:22.270
9	52.819	+2.139	12:43:15.089
10	51.261	+0.581	12:44:06.350
11	51.271	+0.591	12:44:57.621
12	51.383	+0.703	12:45:49.004
	3:23.162	+2:32.482	12:49:12.166
14	57.325	+6.645	12:50:09.491
15	52.122	+1.442	12:51:01.613
16	50.912	+0.232	12:51:52.525
17	50.680		12:52:43.205
	1:13.043	+22.363	12:53:56.248
19	51.968	+1.288	12:54:48.216
20	51.040	+0.360	12:55:39.256
			1

25			
Lap	Lap Tm	Diff	Time of Day
(12) FERNA	ANDO KHOURY		_
1	56.078	+5.365	12:32:18.885
2	51.834	+1.121	12:33:10.719
3 4	51.126 51.050	+0.413 +0.337	12:34:01.845 12:34:52.895
5	50.833	+0.120	12:35:43.728
6	52.764	+2.051	12:36:36.492
7	50.884	+0.171	12:37:27.376
8	5:04.077	+4:13.364	12:42:31.453
9	52.881	+2.168	12:43:24.334
10	51.324	+0.611	12:44:15.658
11	50.822	+0.109	12:45:06.480
12	50.878	+0.165	12:45:57.358
13 <b></b> 14	50.713 50.787	+0.074	12:46:48.071 12:47:38.858
15	51.397	+0.684	12:48:30.255
16	50.946	+0.233	12:49:21.201
17	53.125	+2.412	12:50:14.326
18	51.099	+0.386	12:51:05.425
19	51.011	+0.298	12:51:56.436
20	51.055	+0.342	12:52:47.491
21	51.147	+0.434	12:53:38.638
22	51.321	+0.608	12:54:29.959
(77) HENR	IQUE GOMES 56.308	+5.506	12:31:52.419
2	52.863	+2.061	12:32:45.282
3	53.858	+3.056	12:33:39.140
4	52.419	+1.617	12:34:31.559
5	51.749	+0.947	12:35:23.308
6	52.028	+1.226	12:36:15.336
7	51.393	+0.591	12:37:06.729
8	51.874	+1.072	12:37:58.603
9	51.301	+0.499	12:38:49.904
10 11	5:43.784 57.983	+4:52.982 +7.181	12:44:33.688 12:45:31.671
12	51.543	+0.741	12:46:23.214
13	52.261	+1.459	12:47:15.475
14	51.104	+0.302	12:48:06.579
15	50.802		12:48:57.381
16	51.925	+1.123	12:49:49.306
17	51.716	+0.914	12:50:41.022
18	51.278	+0.476	12:51:32.300
19	1:34.563	+43.761	12:53:06.863 12:53:59.063
20 21	52.200 51.240	+1.398 +0.438	12:54:50.303
22	51.700	+0.898	12:55:42.003
(45) IOÃO	PAULO SANZOV	<b>/</b> O	
1	57.431	+6.621	12:32:23.726
2	2:00.931	+1:10.121	12:34:24.657
3	54.948	+4.138	12:35:19.605
4	52.292	+1.482	12:36:11.897
5	51.496	+0.686	12:37:03.393
6	51.400	+0.590	12:37:54.793
7	51.263	+0.453	12:38:46.056
8 9	51.425 51.527	+0.615 +0.717	12:39:37.481 12:40:29.008
10	51.527 1:47.418	+56.608	12:40:29:006
11	54.041	+3.231	12:43:10.467
12	51.530	+0.720	12:44:01.997
13	51.555	+0.745	12:44:53.552
14	51.312	+0.502	12:45:44.864
15	3:27.306	+2:36.496	12:49:12.170
16	1:00.011	+9.201	12:50:12.181
17	51.350	+0.540	12:51:03.531

24 12:	28		
Lap	Lap Tm	Diff	Time of D
18	50.911	+0.101	12:51:54.44
19	50.810	10.101	12:52:45.25
20	50.917	+0.107	12:53:36.16
21	51.200	+0.390	12:54:27.36
22	51.047	+0.237	12:55:18.41
(18) MARC	US LOPES		
1	58.439	+7.608	12:31:41.83
2	52.516	+1.685	12:32:34.35
3	52.033	+1.202	12:33:26.38
4 5	51.197	+0.366	12:34:17.58 12:35:08.87
6	51.293 51.125	+0.462 +0.294	12:35:59.99
7	51.123	+0.566	12:36:51.39
8	50.831	10.000	12:37:42.22
9	50.968	+0.137	12:38:33.19
10	51.093	+0.262	12:39:24.28
11	51.124	+0.293	12:40:15.41
12	12:34.411	+11:43.580	12:52:49.82
13	56.858	+6.027	12:53:46.68
14	51.675	+0.844	12:54:38.35
15	51.316	+0.485	12:55:29.67
(41) CADI			
1	54.416	+3.567	12:31:49.79
2	52.608	+1.759	12:32:42.39
3 4	51.485 51.913	+0.636 +1.064	12:33:33.88 12:34:25.79
5	51.513	+0.658	12:35:17.30
6	51.163	+0.314	12:36:08.46
7	51.037	+0.188	12:36:59.50
8	51.457	+0.608	12:37:50.96
9	50.957	+0.108	12:38:41.91
10	50.895	+0.046	12:39:32.81
11	50.983	+0.134	12:40:23.79
12	5:04.862	+4:14.013	12:45:28.65
13	52.244	+1.395	12:46:20.90
14	51.071	+0.222	12:47:11.97
15	51.008	+0.159	12:48:02.98
16 17	50.888 51.078	+0.039	12:48:53.86 12:49:44.94
18	50.849	+0.229	12:50:35.79
19	50.912	+0.063	12:51:26.70
20	50.856	+0.007	12:52:17.56
21	1:45.762	+54.913	12:54:03.32
22	51.830	+0.981	12:54:55.15
23	51.301	+0.452	12:55:46.45
(88) AUGU	STO SANGALLI		
1	55.144	+4.286	12:31:34.26
2	51.997	+1.139	12:32:26.26
3	51.634	+0.776	12:33:17.89
4	51.298	+0.440	12:34:09.19
5	51.108	+0.250	12:35:00.30
6 <b>[</b>	50.858	±0 103	12:35:51.15 12:36:42.21
8	51.051 50.960	+0.193 +0.102	12:37:33.17
9	51.434	+0.576	12:38:24.60
10	2:09.502	+1:18.644	12:40:34.10
11	52.075	+1.217	12:41:26.18
12	51.128	+0.270	12:42:17.30
13	51.103	+0.245	12:43:08.41
14	4:20.950	+3:30.092	12:47:29.36
15	55.424	+4.566	12:48:24.78
16	51.345	+0.487	12:49:16.13
17	51.853	+0.995	12:50:07.98

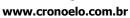
Cronometragem

Diretor de Prova

Comissários



12:50:07.98





+0.995

51.853







## XVI COPA SÃO PAULO LIGHT DE KART 2024

SPRINTER Karto

**20 TREINO - SPRINTER** 

Kartodromo Ayrton Senna 1,200 km

01/02/2024 12:28



Pract	ice (25:00	0 Time) s	tarted at 12:30	:25							▞
Lap	Lap Tm	Diff	Time of Day	Lap	Lap Tm	Diff	Time of Day	Lap	Lap Tm	Diff	Time of D
18	50.922	+0.064	12:50:58.906	18	51.610	+0.309	12:54:48.431	18	51.694	+0.103	12:51:59.52
19	50.959	+0.101	12:51:49.865	19	51.301		12:55:39.732	19	53.787	+2.196	12:52:53.31
20	50.908	+0.050	12:52:40.773					20	52.728	+1.137	12:53:46.03
21	50.952	+0.094	12:53:31.725	(30) FELIPI	E FREIRE			21	51.810	+0.219	12:54:37.84
22	51.301	+0.443	12:54:23.026	1	4:18.827	+3:27.444	12:35:43.307	22	53.191	+1.600	12:55:31.04
				2	53.749	+2.366	12:36:37.056				
(3) MANUI	EL PAREDES			3	2:44.647	+1:53.264	12:39:21.703	(73) RODR	IGO PIONEER		
1	55.640	+4.624	12:32:06.545	4	53.298	+1.915	12:40:15.001	1	56.152	+4.306	12:31:32.40
2	53.180	+2.164	12:32:59.725	5	51.946	+0.563	12:41:06.947	2	53.064	+1.218	12:32:25.46
3	52.119	+1.103	12:33:51.844	6	52.133	+0.750	12:41:59.080	3	52.762	+0.916	12:33:18.22
4	51.950	+0.934	12:34:43.794	7	52.015	+0.632	12:42:51.095	4	52.421	+0.575	12:34:10.64
5	51.587	+0.571	12:35:35.381	8	51.662	+0.279	12:43:42.757	5	51.954	+0.108	12:35:02.60
6	51.843	+0.827	12:36:27.224	9	52.166	+0.783	12:44:34.923	6	52.086	+0.240	12:35:54.68
7	9:05.829	+8:14.813	12:45:33.053	10	51.424	+0.041	12:45:26.347	7	52.382	+0.536	12:36:47.07
8	58.968	+7.952	12:46:32.021	11	51.383	. 1 11 000	12:46:17.730	8	51.846		12:37:38.91
9	51.845	+0.829	12:47:23.866	12	2:35.992	+1:44.609	12:48:53.722	9	51.959	+0.113	12:38:30.87
10	51.209	+0.193	12:48:15.075	13	55.096	+3.713	12:49:48.818	10	8:35.516	+7:43.670	12:47:06.39
11	51.016		12:49:06.091	14	54.979	+3.596	12:50:43.797	11	54.611	+2.765	12:48:01.00
12	51.561	+0.545	12:49:57.652	15	51.784	+0.401	12:51:35.581	12	52.075	+0.229	12:48:53.07
13	51.295	+0.279	12:50:48.947	16	51.711	+0.328	12:52:27.292	13	52.335	+0.489	12:49:45.41
14	51.285	+0.269	12:51:40.232	17	51.531	+0.148	12:53:18.823	14	51.993	+0.147	12:50:37.40
15	51.600	+0.584	12:52:31.832	18	52.002	+0.619	12:54:10.825	15	52.065	+0.219	12:51:29.47
16	51.106	+0.090	12:53:22.938	19	51.749	+0.366	12:55:02.574	16	52.358	+0.512	12:52:21.82
				20	51.780	+0.397	12:55:54.354	17	51.981	+0.135	12:53:13.80
	EL NEUMANN			(7) JEFF G	14661			18	51.846	.0.050	12:54:05.65
1	2:54.117	+2:02.843	12:33:30.684	1	55.549	+4.122	12:31:26.823	19 20	52.104	+0.258	12:54:57.75 12:55:50.05
2	55.450	+4.176	12:34:26.134	2	53.340	+1.913	12:32:20.163	20	52.292	+0.446	12.55.50.05
3	53.222	+1.948	12:35:19.356	3	52.197	+0.770	12:33:12.360	(27) PIETR	O COSTA		
4 5	53.354	+2.080	12:36:12.710	4	51.696	+0.269	12:34:04.056	1	1:00.548	+8.562	12:31:49.46
6	51.837	+0.563	12:37:04.547	5	51.706	+0.279	12:34:55.762	2	55.658	+3.672	12:32:45.12
7	52.853 3:48.460	+1.579 +2:57.186	12:37:57.400 12:41:45.860	6	51.427	0.210	12:35:47.189	3	53.820	+1.834	12:33:38.94
8	56.770	+5.496	12:42:42.630	7	5:22.201	+4:30.774	12:41:09.390	4	53.482	+1.496	12:34:32.42
9	52.292	+1.018	12:42:42.030	8	52.950	+1.523	12:42:02.340	5	52.661	+0.675	12:35:25.09
10	51.855	+0.581	12:44:26.777	9	51.882	+0.455	12:42:54.222	6	52.650	+0.664	12:36:17.74
11	51.855	+0.581	12:45:18.632	10	51.469	+0.042	12:43:45.691	7	52.096	+0.110	12:37:09.83
12	51.274	70.001	12:46:09.906	11	51.540	+0.113	12:44:37.231	8	52.012	+0.026	12:38:01.84
13	51.746	+0.472	12:47:01.652	12	1:51.211	+59.784	12:46:28.442	9	52.175	+0.189	12:38:54.02
14	51.462	+0.188	12:47:53.114	13	58.431	+7.004	12:47:26.873	10	52.429	+0.443	12:39:46.45
15	52.038	+0.764	12:48:45.152	14	51.813	+0.386	12:48:18.686	11	51.986		12:40:38.43
16	51.316	+0.042	12:49:36.468	15	51.500	+0.073	12:49:10.186	12	52.718	+0.732	12:41:31.15
17	51.342	+0.068	12:50:27.810	16	2:07.073	+1:15.646	12:51:17.259	13	3:08.041	+2:16.055	12:44:39.19
18	1:31.011	+39.737	12:51:58.821	17	52.625	+1.198	12:52:09.884	14	54.054	+2.068	12:45:33.25
19	53.541	+2.267	12:52:52.362	18	52.159	+0.732	12:53:02.043	15	52.079	+0.093	12:46:25.33
20	52.624	+1.350	12:53:44.986	19	51.615	+0.188	12:53:53.658	16	52.199	+0.213	12:47:17.52
21	54.982	+3.708	12:54:39.968	20	51.458	+0.031	12:54:45.116	17	52.249	+0.263	12:48:09.77
22	52.138	+0.864	12:55:32.106	21	51.566	+0.139	12:55:36.682	18	52.619	+0.633	12:49:02.39
								19	53.565	+1.579	12:49:55.96
(29) ENRI	CCO ABREU			(10) NICK (	GARFINKEL			20	52.207	+0.221	12:50:48.16
1	56.682	+5.381	12:31:28.246	1	1:01.997	+10.406	12:33:28.334	21	52.588	+0.602	12:51:40.75
2	53.131	+1.830	12:32:21.377	2	53.170	+1.579	12:34:21.504	22	52.279	+0.293	12:52:33.03
3	52.408	+1.107	12:33:13.785	3	52.665	+1.074	12:35:14.169	23	52.061	+0.075	12:53:25.09
4	51.972	+0.671	12:34:05.757	4	52.504	+0.913	12:36:06.673				
5	51.558	+0.257	12:34:57.315	5	52.370	+0.779	12:36:59.043	(38) RODR	IGO PUZZIELL		
6	51.635	+0.334	12:35:48.950	6	52.850	+1.259	12:37:51.893	1	59.489	+7.419	12:32:00.09
7	51.449	+0.148	12:36:40.399	7	51.960	+0.369	12:38:43.853	2	54.166	+2.096	12:32:54.26
8	51.551	+0.250	12:37:31.950	8	53.225	+1.634	12:39:37.078	3	53.590	+1.520	12:33:47.85
9	6:43.670	+5:52.369	12:44:15.620	9	52.409	+0.818	12:40:29.487	4	1:38.594	+46.524	12:35:26.44
10	53.842	+2.541	12:45:09.462	10	52.123	+0.532	12:41:21.610	5	53.656	+1.586	12:36:20.10
11	51.760	+0.459	12:46:01.222	11	4:30.143	+3:38.552	12:45:51.753	6	53.378	+1.308	12:37:13.47
12	51.639	+0.338	12:46:52.861	12	54.308	+2.717	12:46:46.061	7	53.197	+1.127	12:38:06.67
13	51.911	+0.610	12:47:44.772	13	52.134	+0.543	12:47:38.195	8	52.980	+0.910	12:38:59.65
14	51.591	+0.290	12:48:36.363	14	52.519	+0.928	12:48:30.714	9	52.070		12:39:51.72
15	3:31.577	+2:40.276	12:52:07.940	15	51.591	.4.000	12:49:22.305	10	52.369	+0.299	12:40:44.09
16	56.692	+5.391	12:53:04.632	16	53.560	+1.969	12:50:15.865	11	52.758	+0.688	12:41:36.85
17	52.189	+0.888	12:53:56.821	17	51.965	+0.374	12:51:07.830	12	52.337	+0.267	12:42:29.19

Comissários

Cronometragem www.cronoelo.com.br



Orbits

**Diretor de Prova** 



**20 TREINO - SPRINTER** 






## XVI COPA SÃO PAULO LIGHT DE KART 2024

SPRINTER Kartodromo Ayrton Senna 1,200 km

01/02/2024 12:28



## Practice (25:00 Time) started at 12:30:25

Lap	Lap Tm	Diff	Time of Day
13	53.122	+1.052	12:43:22.312
14	2:43.698	+1:51.628	12:46:06.010
15	54.050	+1.980	12:47:00.060
16	52.927	+0.857	12:47:52.987
17	53.165	+1.095	12:48:46.152
18	2:25.361	+1:33.291	12:51:11.513
19	53.456	+1.386	12:52:04.969
20	52.565	+0.495	12:52:57.534
21	52.861	+0.791	12:53:50.395
22	52.684	+0.614	12:54:43.079
23	53.023	+0.953	12:55:36.102
(121) KAKA	TURI		
1	1:01.686	+9.550	12:33:03.156
2	54.211	+2.075	12:33:57.367
3	52.890	+0.754	12:34:50.257
4	2:03.110	+1:10.974	12:36:53.367
5	52.215	+0.079	12:37:45.582
6	52.457	+0.321	12:38:38.039
7	52.136		12:39:30.175
8	52.220	+0.084	12:40:22.395
9	52.323	+0.187	12:41:14.718
10	52.143	+0.007	12:42:06.861
11	52.449	+0.313	12:42:59.310
12	6:44.208	+5:52.072	12:49:43.518
13	58.316	+6.180	12:50:41.834
14	52.306	+0.170	12:51:34.140
(72) RAFAE	L THEODORO		
1	56.584	+3.506	12:31:36.141
2	53.078		12:32:29.219
3	8:02.178	+7:09.100	12:40:31.397

Time of D	-	Lap	Lap Tm	Diff	Time of Day	Lap	Lap Tm	Diff	Time of D
12:43:22.31									
12:46:06.01									
12:47:00.06		l							
12:47:52.98									
12:48:46.15		l							
12:51:11.51									
12:52:04.96		l							
12:52:57.53									
12:53:50.39		l							
12:54:43.07		l							
12:55:36.10	2								
12:33:03.15		l							
12:33:57.36									
12:34:50.25		l							
12:36:53.36									
12:37:45.58									
12:38:38.03		l							
12:39:30.17		l							
12:40:22.39									
12:41:14.71		l							
12:42:06.86									
12:42:59.31									
12:49:43.51		l							
12:50:41.83		l							
12:51:34.14	0	l							
10.01.00	<u> </u>								
12:31:36.14		l							
12:32:29.21		l							
12:40:31.39	'/	l							
	İ								
		1							

Cronometragem Diretor de Prova Comissários Orbits





