





XVII Copa São Paulo Light 2024 -2a Etapa

MIRIM

1a PROVA - MIRIM

Kartodromo Ayrton Senna 1,200 km





Race (13 Laps) Started at 7:41:50										
Lan	Lan Tm	Diff	Time of Day	Lap	Lap Tm	Diff	Time of Day	Lap	Lap Tm	Diff
Lap	Lap Tm	DIII	Time of Day	5	1:01.077	+1.172	7:47:04.862	_		Dill
(000) DIET	DO DEL 174 DIO			6	1:01.205	+1.300	7:48:06.067	11	59.754 1:00.948	11.101
(229) PIETI	RO BELIZARIO	+5.240	7:42:54.558	7	1:00.470	+0.565	7:49:06.537	12 13	1:00.948	+1.194 +0.324
2	1:04.449 1:02.324	+3.240	7:42:54:556	8	1:00.039	+0.134	7:50:06.576	13	1.00.076	10.324
3	1:01.642	+2.433	7:44:58.524	9	1:00.203	+0.298	7:51:06.779	(157) ENRI	CO TOLEDO	
4	1:01.055	+1.846	7:45:59.579	10	1:00.060	+0.155	7:52:06.839	1	1:09.342	+9.056
5	1:00.654	+1.445	7:47:00.233	11	59.905		7:53:06.744	2	1:03.660	+3.374
6	1:00.310	+1.101	7:48:00.543	12	1:00.429	+0.524	7:54:07.173	3	1:03.325	+3.039
7	1:00.068	+0.859	7:49:00.611	13	1:01.344	+1.439	7:55:08.517	4	1:01.554	+1.268
8	59.895	+0.686	7:50:00.506					5	1:01.667	+1.381
9	59.679	+0.470	7:51:00.185	(119) LUCA	S BERTANHA			6	1:02.205	+1.919
10	59.443	+0.234	7:51:59.628	1	1:05.808	+5.381	7:42:56.078	7	1:01.000	+0.714
11	59.637	+0.428	7:52:59.265	2	1:03.319	+2.892	7:43:59.397	8	1:00.965	+0.679
12	59.209		7:53:58.474	3	1:03.206	+2.779	7:45:02.603	9	1:00.806	+0.520
13	59.275	+0.066	7:54:57.749	4	1:02.658	+2.231	7:46:05.261	10	1:00.425	+0.139
				5	1:02.483	+2.056	7:47:07.744	11	1:00.739	+0.453
(77) JP SAI	RKIS			6	1:01.487	+1.060	7:48:09.231	12	1:01.334	+1.048
1	1:04.376	+5.100	7:42:54.384	7	1:00.919	+0.492	7:49:10.150	13	1:00.286	
2	1:02.413	+3.137	7:43:56.797	8	1:00.737	+0.310	7:50:10.887			
3	1:01.645	+2.369	7:44:58.442	9	1:00.427		7:51:11.314	(13) GUSTA	VO TREVISAN	
4	1:01.117	+1.841	7:45:59.559	10	1:00.623	+0.196	7:52:11.937	1	1:05.790	+5.666
5	1:01.014	+1.738	7:47:00.573	11	1:00.812	+0.385	7:53:12.749	2	1:03.300	+3.176
6	1:00.380	+1.104	7:48:00.953	12	1:01.514	+1.087	7:54:14.263	3	1:01.710	+1.586
7	1:00.303	+1.027	7:49:01.256	13	1:00.927	+0.500	7:55:15.190	4	1:01.613	+1.489
8	59.898	+0.622	7:50:01.154					5	1:01.372	+1.248
9	59.713	+0.437	7:51:00.867	(33) ROME	O FERRANTE			6	1:00.995	+0.871
10	59.745	+0.469	7:52:00.612	1	1:07.145	+6.731	7:42:57.776	7	1:00.801	+0.677
11	59.685	+0.409	7:53:00.297	2	1:02.888	+2.474	7:44:00.664	8	1:00.339	+0.215
12	59.335	+0.059	7:53:59.632	3	1:04.154	+3.740	7:45:04.818	9	1:00.382	+0.258
13	59.276		7:54:58.908	4	1:01.452	+1.038	7:46:06.270	10	1:00.373	+0.249
				5	1:01.826	+1.412	7:47:08.096	11	1:00.124	
(15) MURIL	O DOMINGUEZ			6	1:01.490	+1.076	7:48:09.586	12	1:00.539	+0.415
1	1:05.149	+5.498	7:42:55.323	7	1:01.178	+0.764	7:49:10.764	13	1:01.127	+1.003
2	1:02.909	+3.258	7:43:58.232	8	1:00.573	+0.159	7:50:11.337			
3	1:02.069	+2.418	7:45:00.301	9	1:00.566	+0.152	7:51:11.903	(777) NELS	ON SEGOVIA	
4	1:01.539	+1.888	7:46:01.840	10	1:00.414		7:52:12.317	1	1:06.775	+6.003
5	1:01.237	+1.586	7:47:03.077	11	1:00.629	+0.215	7:53:12.946	2	1:02.499	+1.727
6	1:00.757	+1.106	7:48:03.834	12	1:02.022	+1.608	7:54:14.968	3	1:02.828	+2.056
7	1:00.717	+1.066	7:49:04.551	13	1:00.829	+0.415	7:55:15.797	4	1:02.042	+1.270
8	1:00.212	+0.561	7:50:04.763					5	1:01.441	+0.669
9	1:00.004	+0.353	7:51:04.767	(116) GABF	RIEL CAIRES			6	1:01.116	+0.344
10	59.781	+0.130	7:52:04.548	1	1:06.379	+5.840	7:42:57.984	7	1:01.073	+0.301
11	59.748	+0.097	7:53:04.296	2	1:03.523	+2.984	7:44:01.507	8	1:00.950	+0.178
12	59.651		7:54:03.947	3	1:02.745	+2.206	7:45:04.252	9	1:00.835	+0.063
13	59.718	+0.067	7:55:03.665	4	1:01.724	+1.185	7:46:05.976	10	1:09.437	+8.665
				5	1:01.932	+1.393	7:47:07.908	11	1:02.155	+1.383
(112) RODI	RIGO GINATO			6	1:01.482	+0.943	7:48:09.390	12	1:01.177	+0.405
1	1:05.732	+5.910	7:42:55.821	7	1:01.211	+0.672	7:49:10.601	13	1:00.772	
2	1:03.040	+3.218	7:43:58.861	8	1:00.539		7:50:11.140			
3	1:02.095	+2.273	7:45:00.956	9	1:00.554	+0.015	7:51:11.694	(16) JOAQI	JIM MEDEIROS	
4	1:01.639	+1.817	7:46:02.595	10	1:00.864	+0.325	7:52:12.558	1	1:07.817	+6.818
5	1:01.374	+1.552	7:47:03.969	11	1:00.630	+0.091	7:53:13.188	2	1:03.798	+2.799
6	1:01.008	+1.186	7:48:04.977	12	1:01.977	+1.438	7:54:15.165	3	1:03.719	+2.720
7	1:00.779	+0.957	7:49:05.756	13	1:00.746	+0.207	7:55:15.911	4	1:02.141	+1.142
8	1:00.288	+0.466	7:50:06.044					5	1:01.951	+0.952
9	1:00.448	+0.626	7:51:06.492	(17) JOAQI	JIM FRONZA			6	1:02.186	+1.187
10	1:00.155	+0.333	7:52:06.647	1	1:07.454	+7.700	7:42:58.299	7	1:01.943	+0.944
11	1:00.272	+0.450	7:53:06.919	2	1:02.597	+2.843	7:44:00.896	8	1:02.374	+1.375
12	59.822		7:54:06.741	3	1:07.860	+8.106	7:45:08.756	9	1:00.999	
13	1:00.467	+0.645	7:55:07.208	4	1:02.255	+2.501	7:46:11.011	10	1:01.985	+0.986
				5	1:02.048	+2.294	7:47:13.059	11	1:01.789	+0.790
(31) ENRIC	O QUEIROGA			6	1:00.840	+1.086	7:48:13.899	12	1:01.623	+0.624
1	1:06.238	+6.333	7:42:56.609	7	1:00.875	+1.121	7:49:14.774	13	1:01.014	+0.015
2	1:03.011	+3.106	7:43:59.620	8	1:01.825	+2.071	7:50:16.599			
3	1:02.413	+2.508	7:45:02.033	9	1:00.241	+0.487	7:51:16.840	(270) IGOR	OHPIS	
4	1:01.752	+1.847	7:46:03.785	10	1:00.508	+0.754	7:52:17.348	1	1:07.932	+6.392
			1							

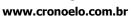
Lap	Lap Tm	Diff	Time of I
11	59.754		7:53:17.1
12	1:00.948	+1.194	7:54:18.0
13	1:00.078	+0.324	7:55:18.1
<u>` '</u>	1:09.342	+9.056	7:40:00.0
1 2	1:09.342	+3.374	7:43:00.6 7:44:04.2
3	1:03.325	+3.039	7:44:04.2
4	1:01.554	+1.268	7:46:09.1
5	1:01.667	+1.381	7:47:10.8
6	1:02.205	+1.919	7:48:13.0
7	1:01.000	+0.714	7:49:14.0
8	1:00.965	+0.679	7:50:14.9
9	1:00.806	+0.520	7:51:15.7
10	1:00.425	+0.139	7:52:16.2
11 12	1:00.739 1:01.334	+0.453 +1.048	7:53:16.9 7:54:18.2
13	1:00.286	11.040	7:55:18.5
10	1.00.200		7.00.10.0
(13) GUST/	AVO TREVISAN		
1	1:05.790	+5.666	7:42:56.1
2	1:03.300	+3.176	7:43:59.4
3	1:01.710	+1.586	7:45:01.1
4	1:01.613	+1.489	7:46:02.7
5 6	1:01.372 1:00.995	+1.248 +0.871	7:47:04.1 7:48:05.1
7	1:00.801	+0.677	7:49:05.9
8	1:00.339	+0.215	7:50:06.2
9	1:00.382	+0.258	7:51:06.6
10	1:00.373	+0.249	7:52:07.0
11	1:00.124		7:53:07.1
12	1:00.539	+0.415	7:54:07.7
13	1:01.127	+1.003	7:55:08.8
(777) NELS	ON SEGOVIA		
1	1:06.775	+6.003	7:42:57.6
2	1:02.499	+1.727	7:44:00.1
3	1:02.828	+2.056	7:45:02.9
4	1:02.042	+1.270	7:46:05.0
5	1:01.441	+0.669	7:47:06.4
6	1:01.116	+0.344	7:48:07.5
7 8	1:01.073 1:00.950	+0.301 +0.178	7:49:08.6 7:50:09.6
9	1:00.835	+0.063	7:51:10.4
10	1:09.437	+8.665	7:52:19.8
11	1:02.155	+1.383	7:53:22.0
12	1:01.177	+0.405	7:54:23.2
13	1:00.772		7:55:23.9
(40) 10401	IIM MEDEIDOG		
(16) JOAQI	1:07.817	+6.818	7:42:58.9
2	1:03.798	+2.799	7:44:02.7
3	1:03.719	+2.720	7:45:06.4
4	1:02.141	+1.142	7:46:08.6
5	1:01.951	+0.952	7:47:10.5
6	1:02.186	+1.187	7:48:12.7
7	1:01.943	+0.944	7:49:14.7
8	1:02.374	+1.375	7:50:17.0
9	1:00.999	TU 006	7:51:18.0
10 11	1:01.985 1:01.789	+0.986 +0.790	7:52:20.0 7:53:21.8
12	1:01.623	+0.624	7:54:23.4
13	1:01.014	+0.015	7:55:24.5
-	-	-	
(270) IGOR			
1	1:07.932	+6.392	7:42:59.3

Cronometragem

Diretor de Prova

Comissários














XVII Copa São Paulo Light 2024 -2a Etapa

MIRIM Kartodromo Ayrton Senna 1,200 km

02/03/2024 07:30

Lap



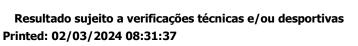
Diff

Lap Tm

1a PROVA - MIRIM

Race (13 Laps) started at 7:41:50								
Lap	Lap Tm	Diff	Time of Day	Lap	Lap Tm	Diff	Time of Day	
2	1:04.774	+3.234	7:44:04.080	8	1:02.797	+0.593	7:50:33.696	
3	1:04.038	+2.498	7:45:08.118	9	1:02.500	+0.296	7:51:36.196	
4	1:02.841	+1.301	7:46:10.959	10	1:02.748	+0.544	7:52:38.944	
5	1:02.536	+0.996	7:47:13.495	11	1:02.204		7:53:41.148	
6	1:02.388	+0.848	7:48:15.883	12	1:02.341	+0.137	7:54:43.489	
7			7:49:18.034	13	1:02.420	+0.216	7:55:45.909	
8	1:02.151	+0.611						
	1:02.376	+0.836	7:50:20.410 7:51:22.116	(111) MAN	DEL MARTINS			
9	1:01.706	+0.166		1	1:06.768		7:42:58.718	
10	1:01.693	+0.153	7:52:23.809	2	1:06.825	+0.057	7:44:05.543	
11	1:01.540	.0.007	7:53:25.349	_		0.001	1.11.00.010	
12 13	1:01.827	+0.287	7:54:27.176					
13	1:01.631	+0.091	7:55:28.807					
(7) GABR	EL KAVALCO							
1	1:06.299	+5.823	7:42:56.958					
2	1:03.069	+2.593	7:44:00.027					
3	1:02.791	+2.315	7:45:02.818					
4	1:02.605	+2.129	7:46:05.423					
5	1:02.141	+1.665	7:47:07.564					
6	1:01.108	+0.632	7:48:08.672					
7	1:00.810	+0.334	7:49:09.482					
8	1:00.598	+0.122	7:50:10.080					
9		10.122	7:51:10.556					
_	1:00.476	+15 904						
10	1:16.280	+15.804	7:52:26.836 7:53:28.491					
11	1:01.655	+1.179						
12 13	1:00.823	+0.347	7:54:29.314					
13	1:00.647	+0.171	7:55:29.961					
(47) LUCA	SIGNORELI							
1	1:08.131	+6.010	7:43:05.296					
2	1:04.482	+2.361	7:44:09.778					
3	1:04.053	+1.932	7:45:13.831					
4	1:03.286	+1.165	7:46:17.117					
5	1:02.631	+0.510	7:47:19.748					
6	1:02.171	+0.050	7:48:21.919					
7	1:03.101	+0.980	7:49:25.020					
8	1:02.788	+0.667	7:50:27.808					
9	1:02.736	+0.615	7:51:30.544					
10	1:02.121		7:52:32.665					
11	1:02.184	+0.063	7:53:34.849					
12	1:02.559	+0.438	7:54:37.408					
13	1:02.172	+0.051	7:55:39.580					
(0.0) . = 0.								
(99) LEON	IARDO SECKLER		7:43:00.390					
2	1:08.823	+6.891						
3	1:06.450 1:04.739	+4.518 +2.807	7:44:06.840 7:45:11.579					
	4 00 = 40							
4 5	1:03.712 1:03.200	+1.780 +1.268	7:46:15.291 7:47:18.491					
6		+1.354						
	1:03.286		7:48:21.777					
7	1:03.048	+1.116	7:49:24.825					
8	1:03.351	+1.419	7:50:28.176					
9	1:02.799	+0.867	7:51:30.975					
10	1:02.574	+0.642	7:52:33.549					
11	1:01.932	.0.201	7:53:35.481					
12	1:02.223	+0.291	7:54:37.704					
13	1:02.254	+0.322	7:55:39.958					
	ONIO SCHEFFER							
1	1:15.827	+13.623	7:43:07.686					
2	1:04.918	+2.714	7:44:12.604					
3	1:04.222	+2.018	7:45:16.826					
4	1:04.281	+2.077	7:46:21.107					
5	1:03.911	+1.707	7:47:25.018					
6	1:03.178	+0.974	7:48:28.196					
7	1:02.703	+0.499	7:49:30.899					

Orbits Cronometragem **Diretor de Prova** Comissários



www.cronoelo.com.br



