






## XVII Copa São Paulo Light 2024 -2a Etapa

**SENIOR PRO** 1a PROVA - SENIOR Kartodromo Ayrton Senna 1,200 km



Race	(16 Laps) s	started at	12:47:25
Lap	Lap Tm	Diff	Time of Day
(128) DEN	NIS DIRANI		
1	53.304	+2.320	12:48:19.123
2	51.659	+0.675	12:49:10.782
3	51.251	+0.267	12:50:02.033
4	51.152	+0.168	12:50:53.185
5	51.104	+0.120	12:51:44.289
6 7	51.165	+0.181 +0.084	12:52:35.454 12:53:26.522
8	51.068 51.104	+0.120	12:54:17.626
9	50.984	10.120	12:55:08.610
10	51.105	+0.121	12:55:59.715
11	51.128	+0.144	12:56:50.843
12	51.046	+0.062	12:57:41.889
13	50.996	+0.012	12:58:32.885
14	51.031	+0.047	12:59:23.916
15	51.063	+0.079	13:00:14.979
16	51.086	+0.102	13:01:06.065
(346) ERIC	K LUTUM		
1	53.098	+2.110	12:48:18.927
2	51.594	+0.606	12:49:10.521
3	51.235	+0.247	12:50:01.756
4	51.197	+0.209	12:50:52.953
5	51.156	+0.168	12:51:44.109
6 7	51.147	+0.159	12:52:35.256
8	51.521 51.214	+0.533 +0.226	12:53:26.777 12:54:17.991
9	51.418	+0.430	12:55:09.409
10	51.041	+0.053	12:56:00.450
11	51.173	+0.185	12:56:51.623
12	50.988	0.100	12:57:42.611
13	51.122	+0.134	12:58:33.733
14	51.218	+0.230	12:59:24.951
15	51.016	+0.028	13:00:15.967
16	51.168	+0.180	13:01:07.135
(311) JOÃO	O CUNHA		
1	53.774	+2.614	12:48:19.697
2	51.782	+0.622	12:49:11.479
3	51.330	+0.170	12:50:02.809
4	51.871	+0.711	12:50:54.680
5	51.178	+0.018	12:51:45.858
6	51.160		12:52:37.018
7	51.292	+0.132	12:53:28.310
8 9	51.208 51.215	+0.048 +0.055	12:54:19.518
9 10	51.215 51.418	+0.055 +0.258	12:55:10.733 12:56:02.151
11	51.364	+0.204	12:56:53.515
12	51.330	+0.170	12:57:44.845
13	51.488	+0.328	12:58:36.333
14	51.393	+0.233	12:59:27.726
15	51.341	+0.181	13:00:19.067
16	51.680	+0.520	13:01:10.747
(6) VICTOR	R LUZ		
1	55.487	+4.276	12:48:21.563
2	52.732	+1.521	12:49:14.295
3	51.719	+0.508	12:50:06.014
4	51.724	+0.513	12:50:57.738
5	51.342	+0.131	12:51:49.080
6	51.211	.0.047	12:52:40.291
7	51.228	+0.017	12:53:31.519
8 9	51.461 51.320	+0.250 +0.109	12:54:22.980 12:55:14.300
10	51.341	+0.130	12:56:05.641
10	3041	330	.2.00.00.041

Lap	Lap Tm	Diff	Time of Day
11	51.377	+0.166	12:56:57.018
12	51.369	+0.158	12:57:48.387
13	51.345	+0.134	12:58:39.732
14	51.340	+0.129	12:59:31.072
15	51.400	+0.189	13:00:22.472
16	51.332	+0.121	13:01:13.804
10	31.332	10.121	13.01.13.004
(101) JONAT			10.10.00.001
1	55.847	+4.740	12:48:22.021
2	52.611	+1.504	12:49:14.632
3	51.552	+0.445	12:50:06.184
4	52.098	+0.991	12:50:58.282
5	51.643	+0.536	12:51:49.925
6	51.107		12:52:41.032
7	51.148	+0.041	12:53:32.180
8	51.378	+0.271	12:54:23.558
9	51.882	+0.775	12:55:15.440
10	51.749	+0.642	12:56:07.189
11	51.429	+0.322	12:56:58.618
12	51.255	+0.148	12:57:49.873
13	51.220	+0.113	12:58:41.093
14	51.305	+0.198	12:59:32.398
15	51.352	+0.245	13:00:23.750
16	51.307	+0.200	13:01:15.057
(2) ANDRE F	ROSARIO		
1	54.277	+2.766	12:48:20.431
2	51.934	+0.423	12:49:12.365
3	52.017	+0.506	12:50:04.382
4	51.743	+0.232	12:50:56.125
5	51.916	+0.405	12:51:48.041
6	51.511		12:52:39.552
7	51.656	+0.145	12:53:31.208
8	52.167	+0.656	12:54:23.375
9	51.956	+0.445	12:55:15.331
10	52.270	+0.759	12:56:07.601
11	51.577	+0.066	12:56:59.178
12	51.567	+0.056	12:57:50.745
13	51.654	+0.143	12:58:42.399
14	51.628	+0.117	12:59:34.027
15	51.794	+0.283	13:00:25.821
16	51.820	+0.309	13:01:17.641
(00) I I I CA C	CHIMELLO		
(89) LUCAS 1	55.569	+4.039	12:48:21.795
2	53.006	+1.476	12:49:14.801
3	51.695	+0.165	12:50:06.496
4	52.022	+0.492	12:50:58.518
5	51.893	+0.363	12:51:50.411
6	51.631	+0.101	12:52:42.042
7	51.653	+0.123	12:53:33.695
8	51.668	+0.138	12:54:25.363
9	51.530	. 0.100	12:55:16.893
10	51.658	+0.128	12:56:08.551
11	51.667	+0.137	12:57:00.218
12		+0.123	12:57:51.871
	51.653 51.796		12:57:51.671
13 14	51.796 51.757	+0.266	
14	51.757	+0.227	12:59:35.424
15 16	51.696 51.971	+0.166 +0.441	13:00:27.120 13:01:19.091
10	01. <b>3</b> /1	· U.44 I	13.01.18.081
(41) PAULO			10.10-1
1	55.256	+3.709	12:48:21.513
2	52.521	+0.974	12:49:14.034
	51.756	+0.209	12:50:05.790
3 4	52.381	+0.834	12:50:58.171

Lap	Lap Tm	Diff	Time of D
5	52.454	+0.907	12:51:50.62
6 7	51.947 51.711	+0.400 +0.164	12:52:42.57 12:53:34.28
8	51.803	+0.256	12:54:26.08
9	51.671	+0.124	12:55:17.75
10	51.764	+0.217	12:56:09.52
11	51.683	+0.136	12:57:01.20
12 13	51.547 51.841	+0.294	12:57:52.75 12:58:44.59
14	51.705	+0.158	12:59:36.29
15	51.631	+0.084	13:00:27.92
16	51.785	+0.238	13:01:19.71
(113) RAFA	EL PASTORELLO	)	
1	55.653	+4.066	12:48:22.17
2	53.051	+1.464	12:49:15.22
3	51.587	10.454	12:50:06.81
4 5	52.038 52.024	+0.451 +0.437	12:50:58.85 12:51:50.87
6	51.887	+0.300	12:52:42.76
7	51.904	+0.317	12:53:34.66
8	51.797	+0.210	12:54:26.46
9 10	51.789 51.667	+0.202	12:55:18.25 12:56:09.91
11	51.686	+0.080 +0.099	12:57:01.60
12	51.686	+0.099	12:57:53.29
13	51.731	+0.144	12:58:45.02
14	51.835	+0.248	12:59:36.85
15 16	51.916 51.976	+0.329 +0.389	13:00:28.77 13:01:20.74
10	31.370	10.000	10.01.20.74
(31) EUVAL			
1 2	56.449 52.377	+4.803 +0.731	12:48:23.57
3	52.37 <i>1</i> 52.004	+0.731	12:49:15.94 12:50:07.95
4	51.658	+0.012	12:50:59.61
5	51.646		12:51:51.25
6	51.702	+0.056	12:52:42.95
7 8	52.032 51.706	+0.386 +0.060	12:53:34.99 12:54:26.69
9	51.944	+0.298	12:55:18.64
10	51.729	+0.083	12:56:10.36
11	51.941	+0.295	12:57:02.31
12 13	51.728 51.681	+0.082 +0.035	12:57:54.03 12:58:45.71
14	51.650	+0.035	12:59:37.36
15	51.700	+0.054	13:00:29.06
16	52.088	+0.442	13:01:21.15
(27) GERMA	ANO FRONZA		
1	57.223	+5.306	12:48:23.70
2	52.848	+0.931	12:49:16.55
3 4	51.917 52.396	+0.479	12:50:08.47 12:51:00.86
5	52.130	+0.213	12:51:52.99
6	51.939	+0.022	12:52:44.93
7	52.077	+0.160	12:53:37.01
8	52.338	+0.421	12:54:29.35
9 10	52.414 52.231	+0.497 +0.314	12:55:21.76 12:56:13.99
11	52.355	+0.438	12:57:06.35
12	52.075	+0.158	12:57:58.42
13	52.132	+0.215	12:58:50.55
14	52.323	+0.406	12:59:42.88
15	52.069	+0.152	13:00:34.94

Cronometragem www.cronoelo.com.br **Diretor de Prova** Comissários

15

52.069

52.312



+0.152

+0.395

13:00:34.94 13:01:27.26

Orbits





Lap

Lap Tm



## XVII Copa São Paulo Light 2024 -2a Etapa

**SENIOR PRO** 

1a PROVA - SENIOR


Kartodromo Ayrton Senna 1,200 km

Time of Day

02/03/2024 12:45

Lap

Lap Tm

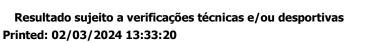


Diff

## Race (16 Laps) started at 12:47:25

Lap	Lap Tm	Diff	Time of Day				
(91) LUCCA CROCCE							
1	53.468	+2.487	12:48:19.400				
2	52.295	+1.314	12:49:11.695				
3	51.340	+0.359	12:50:03.035				
4	51.332	+0.351	12:50:54.367				
5	51.103	+0.122	12:51:45.470				
6	51.121	+0.140	12:52:36.591				
7	51.064	+0.083	12:53:27.655				
8	50.981		12:54:18.636				
9	51.022	+0.041	12:55:09.658				
(72) DOUGLAS HIAR							
1	56.415		12:48:23.406				

Cronometragem Diretor de Prova Comissários Orbits



www.cronoelo.com.br

